

Q1 2022 Financial Results

CHAS MCKHANN, PRESIDENT & CEO | JEFF BLACK, CFO May 3, 2022

Forward Looking Statements & Regulatory Advisory

Forward Looking Statements: Certain statements in this presentation are forward-looking statements that are subject to risks and uncertainties that could cause results to be materially different than expectations. In addition, there is uncertainty about the spread of the COVID-19 virus and the impact it may have on the Company's operations, the Company's financial outlook for future periods, the demand for the Company's products, the Company's liquidity position, global supply chains and economic activity in general. Important factors that could cause actual results to differ materially include: reports of adverse events related to our products, outcomes of clinical studies related to our products, development of competitive medical products by competitors, regulatory approvals and extensive regulatory oversight by the FDA or other regulatory authorities, unfavorable media coverage related to our products or related procedures, coverage and reimbursement decisions by private or government payors, Apollo's ability to support the adoption of its products and broaden its product portfolio; the potential size of Apollo's addressable markets; the execution of our gross margin improvement projects; and the availability of cash for Apollo's future operations as well as other factors detailed in Apollo's periodic reports filed with the Securities and Exchange Commission, or SEC, including its Form 10-K for the year ended December 31, 2021 and Form 10-Q for the three months ended March 31, 2022. Copies of reports filed with the SEC are posted on Apollo's website and are available from Apollo without charge. These forward-looking statements are not guarantees of future performance and speak only as of the date hereof, and, except as required by law, Apollo disclaims any obligation to update these forward-looking statements to reflect future events or circumstances.

Non-GAAP Financial Measures: To supplement the Company's financial statements presented in accordance with U.S. generally accepted accounting principles (GAAP), the Company reports certain non-GAAP financial measures, including non-GAAP operating expenses, which exclude stock-based compensation. These supplemental measures of our performance are not required by, and are not determined in accordance with GAAP. The Company believes that these non-GAAP financial measures provide investors with an additional tool for evaluating the Company's core performance, which management uses in its own evaluation of continuing operating performance, and a baseline for assessing the future earnings potential of the Company. The Company's non-GAAP financial measures may not provide information that is directly comparable to that provided by other companies in the Company's industry, as other companies in the industry may calculate non-GAAP financial results differently. Non-GAAP financial results should be considered in addition to, and not as a substitute for, or superior to, financial measures calculated in accordance with GAAP.

Product Regulatory Advisory: This presentation is intended for the investment and financial community and not for the promotion of Apollo products or related procedures. The X-Tack is cleared for approximation of soft tissue in minimally invasive gastroenterology procedures (e.g. closure and healing of ESD/EMR sites, and closing of fistula, perforation or leaks). The Apollo Intragastric Balloon products are approved in the US as a weight loss aid for adults suffering from obesity, with a body mass index (BMI) ≥30 and ≤40 kg/m2, who have tried other weight loss programs, such as following supervised diet, exercise, and behavior modification programs, but who were unable to lose weight and keep it off. In addition, the Apollo Intragastric balloon has received a Breakthrough Device Designation from the U.S. Food and Drug Administration for use in treating patients with a BMI between 30-40 kg/m2 with noncirrhotic nonalcoholic steatohepatitis (NASH) with liver fibrosis. Outside of the US the indications for Apollo Intragastric Balloon products vary based on product version and local regulatory clearance. The Overstitch is cleared for the endoscopic placement of sutures and the approximation of soft tissue in the GI tract. The Overstitch clearance does not include procedure-specific indications for use. Although Apollo has and continues to obtain clinical data on additional uses for its products, the safety and effectiveness of these uses has not been specifically cleared or approved for commercial purposes by the U.S. Food and Drug Administration.





large, expanding market opportunities

Global presence with 3 products across multiple indications

revitalized organization

Experienced & expanded leadership team building world-class foundation to accelerate growth

transforming growth trajectory

by prioritizing key initiatives:

energize

Invest to build a foundation for growth

accelerate

Leverage new clinical indications & applications

lead

Become the standard of care



Q1'22 Metrics Demonstrate Strong Execution



Total revenue growth YoY

Expanded adoption across all product lines drove sequential growth



US revenue growth YoY

Driven by solid 40% US IGB revenue growth and 34% US ESS revenue growth



ESS revenue growth YoY

Robust demand for OverStitch® and XTack® across range of patient indications



Growth in Top 10 Direct Accts

Average sales: ~\$1M / account annualized



IGB revenue growth YoY

Elective procedure recovery + AGA clinical practice guidelines + increased marketing focus building excitement for Orbera®



QoQ Growth in X-Tack® Accounts

Continued positive reception since launch in



2022 Priorities

Initiatives to accelerate growth across products & geographies

Expand Core GI Defect Closure & Fixation

continuing to drive OverStitch® adoption & X-Tack® penetration; OUS expansion

Prepare for Apollo ESG™ & Apollo Revise™

laying groundwork for successful commercial releases

Leverage Orbera® Resurgence

creating sustainable growth in endobariatric practices

Advance the Organization

investing to create a worldclass foundation for growth



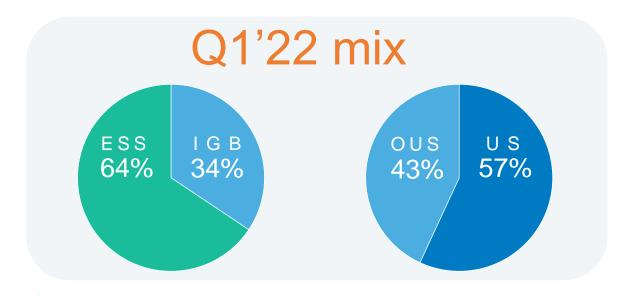
Sapollo Sendosurgery

Financials

Revenue

	Q1 2021			Q1 2022			YoY		
	US	ous	TOTAL	US	ous	TOTAL	US	ous	TOTAL
ESS	\$5.4M	\$3.2M	\$8.6M	\$7.2M	\$3.5M	\$10.7M	34%	8%	24%
IGB	\$1.5M	\$3.5M	\$5.0M	\$2.1M	\$3.7M	\$5.7M	40%	5%	16%
Other	\$0.2M	NM	\$0.3M	\$0.2M	NM	\$0.2M	(19%)	NM	(22%)
TOTAL	\$7.1M	\$6.8M	\$13.9M	\$9.5M	\$7.2M	\$16.7M	33%	6%	20%

- Strongest growth in investment areas
- Solid YoY growth despite pockets of constrained access (US academic hospitals, OUS direct markets)
- Sequential growth in Q1, historically a seasonally down quarter
- OUS grew 10% in constant currency







Gross Margin

	Q1 2021	Q1 2022	YoY
Gross Margin \$	\$7.5M	\$9.4M	25%
Gross Margin %	54.2%	56.3%	+210 bps

YoY GM% increase attributed to product mix, cost improvements & improved overhead absorption on higher revenue base

TODAY

3-5 YEAR OUTLOOK

mid-50%s

- Early product ramp
- Manufacturing scale-up
- Managing supply chain complexities

mid-60%s

Expected expansion driven by:

- Sales growth
- Product mix
- Overhead absorption efficiencies
- Cost reduction projects for OverStitch®



Non-GAAP Operating Expenses

Building capabilities following historical under-investment

	Q1 2021	% of Revenue	Q1 2022	% of Revenue
S&M	\$4.6M	33%	\$8.0M	48%
R&D	\$1.8M	13%	\$2.6M	16%
G&A	\$3.6M	26%	\$4.1M	25%
Total	\$10.1M	73%	\$14.7M	88%

- Investing in sales channel & marketing to drive adoption, increase penetration, expand geographically and prepare for Apollo ESG™ and Apollo Revise™ launches following 510(k) clearances
- Strengthening capabilities in R&D, clinical, regulatory, and reimbursement + investing to drive GM improvement and supply chain reliability
- Thoughtfully investing in business support and infrastructure to support growth initiatives



Cash Use & Financing Highlights

Multi-year runway to execute growth strategy

\$148 \| \text{cash and committed cash} \\ \text{at March 31, 2022}

\$83M in cash and cash equivalents

Up to \$40M in committed debt capital to fund operating needs*

Up to \$25M in committed debt capital for M&A opportunities*

Q1 CASH USE	1
Operating	\$ 5.3M
Working Capital	\$ 2.9M
Capex	\$ 0.5M
Debt Service	\$ 0.4M
	\$ 9.1M



Sapolo endosurgery

Strategy & Outlook

Less-Invasive Portfolio Treats Unmet Needs

ADVANCED GI

- ESD or EMR site closure
- POEM
- Stent fixation
- Fistula, perforation, other GI tissue closure
- Colonoscopy defect closure
- Reflux (in development)

ENDOBARIATRIC

- Intragastric balloon
- Endoscopic revisions of prior bariatric surgery (e.g., gastric bypass)
- Endoscopic sleeve gastroplasty (ESG) (De Novo 510K filed Q3 2021)





OverStitch® endoscopic suturing system









Pursuing a Much Larger Opportunity

~\$215M

MARKET HISTORICALLY

\$175M²
Advanced GI
defect closure

\$40M¹
Intragastric
Balloons



Products
Applications
Clinical support
Reimbursement

~\$7.7B

FUTURE ADDRESSABLE GLOBAL OPPORTUNITY

(Excluding market growth)

\$850M²

Advanced GI

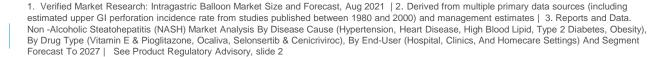
CLIP REPLACEMENT +
POLYP REMOVAL DEFECT
CLOSURES

\$2.9B°

\$3.9B

Endobariatric Weight Loss

INTRAGASTRIC BALLOONS + REVISIONS + ESG





2022 Priorities

Initiatives to accelerate growth across products & geographies

Expand Core GI Defect Closure & Fixation

continuing to drive OverStitch® adoption & X-Tack® penetration; OUS expansion

Prepare for Apollo ESG™ & Apollo Revise™

laying groundwork for successful commercial releases

Leverage Orbera® Resurgence

creating sustainable growth in endobariatric practices

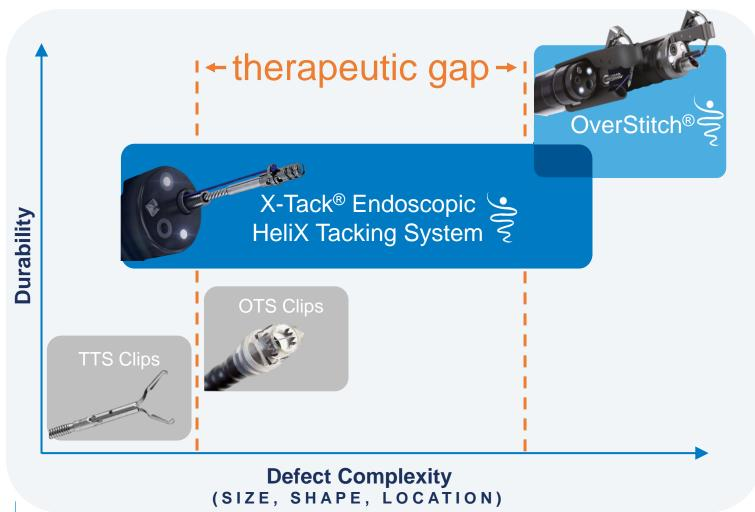
Advance the Organization

investing to create a worldclass foundation for growth



Expand Core GI Defect Closure & Fixation

X-Tack® addresses a therapeutic gap



- Refining targeting in leading, highvolume centers
- Advancing sales training
- Increasing body of supportive clinical evidence
- Expanding peer-to-peer education
- Preparing for broad OUS launch

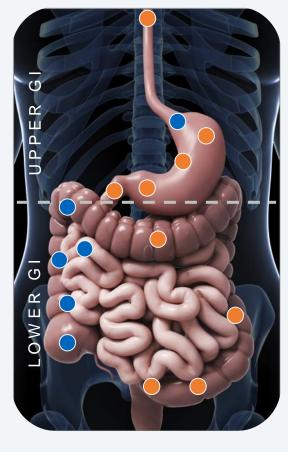


Expand Core GI Defect Closure & Fixation

X-Tack® extends opportunity into larger market for lower GI applications







- Difficult anatomy now addressable with X-Tack®
- Anatomy accessible with OverStitch and X-Tack®

X-Tack[®] has been used successfully in:

- Endoscopic Mucosal Resections (EMR)
- Endoscopic Sub-mucosal Dissections (ESD)
- Fistulas
- Perforations
- Peroral Endoscopic Myotomies (POEM)
- Ulcers
- Post-polypectomy repairs
- Full Thickness Resections
- Mucosal Tears



Building Excitement Around Orbera®

Creating a franchise to address growing, global obesity crisis



- Capitalizing on macro recovery & new AGA clinical practice guidelines
- Significant clinical evidence extending worldwide share leadership as competition expands category
- Increasing physician training and salesforce focus
- Initiating new co-marketing programs
- Revitalizing marketing support available to dedicated EBWL practices
- Competitive wins OUS



Readying for Launch* of Apollo ESG™and Apollo Revise™

Marketing & Medical Education

Patient market research

Branding & messaging

DTP co-marketing (starting with Orbera®)

Public relations

Major conferences (DDW, ASMBS, IFSO,

ACG)

Peer to peer education programs

Reimbursement & Market Access

Dedicated & growing R&MA team
Patient access support
Engaging key GI and Surgical societies
Coding/coverage/payment strategy
Health economics/value proposition

PRODUCT LAUNCH

Pending 510(K) Clearance

Training

Apollo courses and Mobile Learning Center Society-sponsored training (e.g., ASGE, ASMBS)

Physician proctoring Virtual training resources

Sales Team Readiness

Learnings from "Wave 1" accounts
Dedicated Regional Endobariatric
Manager roles
Comprehensive account support

Comprehensive account support Sales process and training



OUR PRIORITIES

DDW Preview



DDW Posters & Videos Feature Apollo Solutions



Lectures and Podium Presentations

ESG HIGHLIGHTS

Full Release of MERIT Study: Endoscopic sleeve gastroplasty impact on obesity and comorbidities: results from a US prospective, multicenter, randomized clinical trial with 104 weeks follow-up (Dr. Barham Abu Dayyeh)

Endoscopic Sleeve Gastroplasty in Class III Obesity: Weight loss and metabolic outcomes in 339 consecutive patients (Dr. Christopher McGowan)

Endoscopic sleeve gastroplasty significantly reduces the comorbidities of the metabolic syndrome at 5-year follow-up (Dr. Reem Sharaiha)

Direct comparative efficacy and safety of endoscopic sleeve gastroplasty vs. laparoscopic sleeve gastrectomy: a systematic review and meta-analysis (Dr. Azizullah Beran)

BARIATRIC REVISION HIGHLIGHTS

GLP-1 analogues in combination with revisional endoscopic sleeve gastroplasty: 24-month follow-up (Dr. Anna Carolina Hoff)

DEFECT CLOSURE HIGHLIGHTS

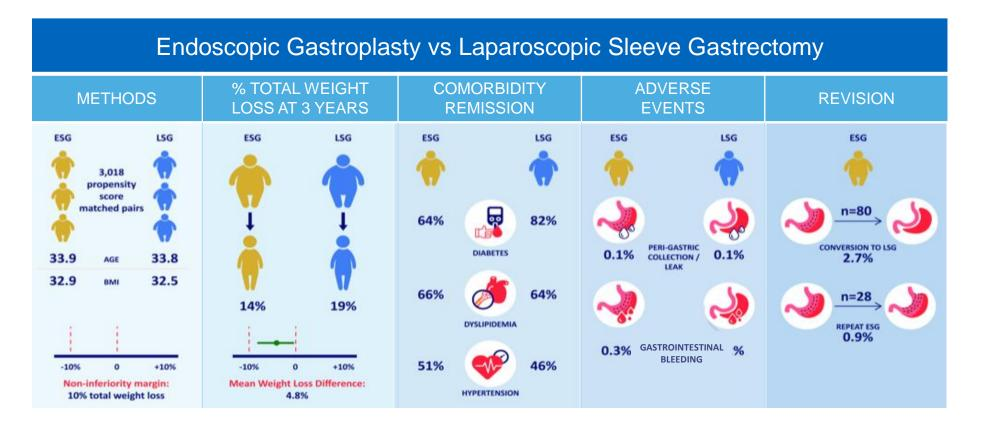
Endoscopic Closure Devices for Every Practice (Moderators: Dr. Harry Aslanian and Dr. Christopher Gostout)

Efficacy, feasibility and safety of the X-Tack Endoscopic Helix Tacking System: a multicenter experience (Dr. Malorie Simons)

Novel through-the-scope suture closure of colonic EMR defects (Dr. Danse Bi)

6,000+ Patient Study Supports Case for ESG

Propensity-matched comparative study Durable weight loss to 3 years with ESG





Prepare for Scale

Rounding out team with expertise and propagating a service culture



- Building a winning culture to accelerate growth
- New Board Director adds product development and global commercialization expertise
- New VP of reimbursement & market access building functional capabilities
- New VP of R&D building dedicated team to strengthen new product pipeline



Creating a Professional Sales Network

Extending our commercial capabilities

REVITALIZING U.S.

DIRECT U.S. REPS



- Expanding team from ~30 toward 40-45 by year end
- Increasing productivity from recent hires
- · New Director of Sales Training
- Improving analytics with CRM
- Enhancing marketing and physician training capabilities

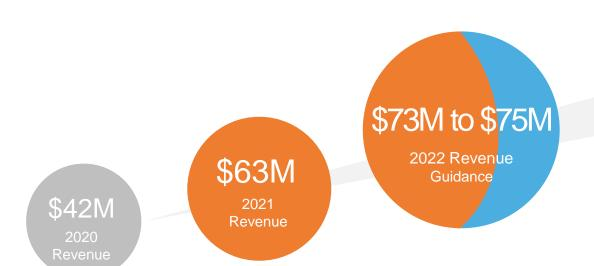
ESTABLISHED O.U.S

Countries with direct sales teams in Europe & Australia

49 Countries with distributor relationships

- Increasing headcount in select markets to drive ESS growth
- Reigniting physician training programs
- Preparing for X-Tack[®] launch
- Developing expansion plans in large, untapped markets: Japan, China, Canada

Growth Outlook





energize

Invest to build a foundation for growth

accelerate

Leverage new clinical indications and applications

lead

Become the standard of care



Sapollo Sendosurgery

Thank You!

UPCOMING I.R. ACTIVITY

2022 Piper Sandler Midwest Bus Trip - May 4 (Minneapolis)
Digestive Disease Week Investor Meetings – May 23 (San Diego)
Craig-Hallum 19th Annual Institutional Investors Conference - June 1 (Virtual)
Stephens Annual Investment Conference – November 15 – 17 (Nashville)
2022 Piper Sandler Healthcare Conference - November 29 – December 1 (New York)
Stifel Healthcare Conference 2022 – November 15-16 (New York)



Appendix: Selected Financial Results

In \$MM except %s	FY 2019	Q1 2020	Q2 2020	Q3 2020	Q4 2020	FY 2020	Q1 2021	Q2 2021	Q3 2021	Q4 2021	FY 2021	Q1 2022
Revenue	\$50.7	\$10.7	\$5.6	\$12.8	\$12.9	\$42.0	\$13.9	\$16.6	\$16.4	\$16.2	\$63.0	\$16.7
Gross Margin	50.6%	52.6%	43.0%	54.5%	55.9%	52.9%	54.2%	54.9%	56.4%	56.3%	55.5%	56.3%
S&M	\$28.7	\$6.3	\$2.3	\$4.2	\$4.6	\$17.4	\$4.8	\$6.0	\$6.1	\$7.4	\$24.3	\$8.2
G&A	\$13.6	\$3.3	\$2.2	\$2.4	\$3.2	\$11.1	\$4.1	\$5.3	\$4.6	\$4.5	\$18.4	\$5.2
R&D	\$10.4	\$2.1	\$1.8	\$1.5	\$2.2	\$7.7	\$1.9	\$2.6	\$2.6	\$2.5	\$9.5	\$2.7
Amortization	\$2.1	\$0.5	\$0.5	\$0.5	\$0.5	\$1.9	\$0.5	\$0.5	\$0.5	\$0.5	\$1.9	\$0.5
Total operating expenses	\$49.2 ¹	\$12.3	\$6.7	\$8.6	\$10.4	\$38.0	\$11.3	\$14.4	\$13.7	\$14.8	\$54.2	\$16.6
Loss from operations	(\$23.5)	(\$6.7)	(\$4.3)	(\$1.6)	(\$3.2)	(\$15.8)	(\$3.8)	(\$5.2)	(\$4.5)	(\$5.7)	(\$19.2)	(\$7.2)
Net Loss	(\$27.4)	(\$10.3)	(\$6.3)	(\$2.6)	(\$3.5)	(\$22.6)	(\$4.6)	$(\$3.0)^2$	(\$6.7)	(\$10.4)	(\$24.7)	(\$8.2)
Adjusted EBITDA	(\$23.2)	(\$5.3)	(\$2.9)	(\$0.3)	(\$1.7)	(\$10.2)	(\$2.0)	(\$1.9)	(\$2.5)	(\$3.5)	(\$9.9)	(\$5.0)
Net Loss per Share	(\$1.27)	(\$0.49)	(\$0.30)	(\$0.11)	(\$0.14)	(\$0.99)	(\$0.17)	(\$0.11)	(\$0.23)	(\$0.27)	(\$0.82)	(\$0.21)
Shares used in Net Loss per Share	21.5	21.1	21.2	23.1	25.6	22.8	26.3	27.3	29.0	38.3	30.2	39.7



²⁰¹⁹ operating expense includes settlement gain of \$5,609 from Allergan Inc. Second quarter 2021 includes a gain on debt forgiveness of \$2,852

Non-GAAP Reconciliation

Operating Expenses

In \$M	Q1 2021	Q1 2022
R&D	\$1.9	\$2.7
Less: Stock-Based Comp in R&D	\$0.1	\$0.1
Non-GAAP R&D	\$1.8	\$2.6
S&M	\$4.8	\$8.2
Less: Stock-Based Comp in S&M	\$0.2	\$0.3
Non-GAAP S&M	\$4.6	\$8.0
G&A	\$4.1	\$5.2
Less: Stock-Based Comp in G&A	\$0.4	\$1.1
Non-GAAP G&A	\$3.6	\$4.1



Capitalization

\$298M

Market cap + pre-funded warrants¹

Share Price (as of 04/28/2022) \$5.58

Average Daily Volume 129,700

52-Week Range \$4.52 / \$10.39

Market Capitalization \$224 million

+ Pre-Funded Warrants¹ \$298 million

\$270 Enterprise value + pre-funded warrants¹

Long-Term Debt² (as of 03/31/2022) \$35 million
Convertible Debt³ (as of 03/31/2022) \$20 million
Cash (as of 03/31/2022) \$83 million
Enterprise Value ¹ \$196 million
+ Pre-Funded Warrants¹ \$270 million



