Practical Assessment of Liver Fat for NAFLD-NASH



WWW.ENDRAINC.COM

Nasdaq NDRA Russell Microcap®

INVESTOR PRESENTATION - MAY 2022

Forward-Looking Statements

All statements in this presentation that are not based on historical fact are "forward-looking statements" within the meaning of Section 27A of the Securities Act of 1933 and Section 21E of the Securities Exchange Act of 1934. Forward-looking statements, which are based on certain assumptions and describe our future plans, strategies and expectations, can generally be identified by the use of terms such as "approximate," "anticipate," "attempt," "believe," "could," "estimate," "expect," "forecast," "future," "goal," "hope," "intend," "may," "plan," "possible," "potential," "project," "seek," "should," "will," "would," or other comparable terms (including the negative of any of the foregoing), although some forward-looking statements are expressed differently. Examples of forward-looking statements for ENDRA include, among others: estimates of the timing of future events and anticipated results of our development efforts, including the timing for receipt of required regulatory approvals and product launches; future financial position and projected costs and revenue; expectations concerning ENDRA's business strategy; ENDRA's ability to find and maintain development partners; market acceptance of ENDRA's technology and the amount and nature of competition in its industry; and ENDRA's ability to protect its intellectual property. Forward-looking statements involve inherent risks and uncertainties that could cause actual results to differ materially from those in the forward-looking statements as a result of various factors including, among others: the ability to raise additional capital in order to continue as a going concern: the ability to obtain regulatory approvals necessary to sell ENDRA medical devices in certain markets in a timely manner, or at all; the ability to develop a commercially feasible technology and its dependence on third parties to design and manufacture its products; the impact of COVID-19 on ENDRA's business plans; the ability to find and maintain development partners; market acceptance of ENDRA's technology and the amount and nature of competition in its industry; ENDRA's ability to protect its intellectual property; and the other risks and uncertainties described in the Risk Factors and Management's Discussion and Analysis of Financial Condition and Results of Operations sections of the Company's most recent Annual Report on Form 10-K and in subsequent Quarterly Reports on Form 10-Q filed with the Securities and Exchange Commission. You should not rely upon forward-looking statements as predictions of future events. The forward-looking statements made in this presentation speak only as of the date of issuance, and ENDRA assumes no obligation to update any such forward-looking statements to reflect actual results or changes in expectations, except as otherwise required by law.

© Copyright 2022 ENDRA Life Sciences Inc. ENDRA, the ENDRA logo, and other designated brands included herein are trademarks of ENDRA in the United States and other countries. All other trademarks are property of their respective owners and do not provide or imply any endorsement, sponsorship or affiliation.



ENDRA Life Sciences: Investment Highlights

PROPRIETARY SCALABLE PLATFORM

- Thermo Acoustic Enhanced Ultrasound (TAEUS®) uses radio frequency pulses to create sonic waves
- TAEUS differentiates tissues similar to MRI but at 50x lower cost,¹ at the point of patient care
- Potential to address multiple unmet clinical needs, and generate diverse revenue streams
- TAEUS CE mark received in Europe, and FDA De Novo request planned for Q3 2022 in the U.S.

MULTI-BILLION DOLLAR MARKET

- First TAEUS indication focused on NAFLD-NASH with no practical diagnostic tools
- 1.8 billion people² affected with excess liver fat. \$12.5 billion global market opportunity³

EXTENSIVE PATENT PORTFOLIO: DEFENSIVE & OFFENSIVE VALUE

• 90 internally-developed global IP assets,⁴ including 46 issued patents.

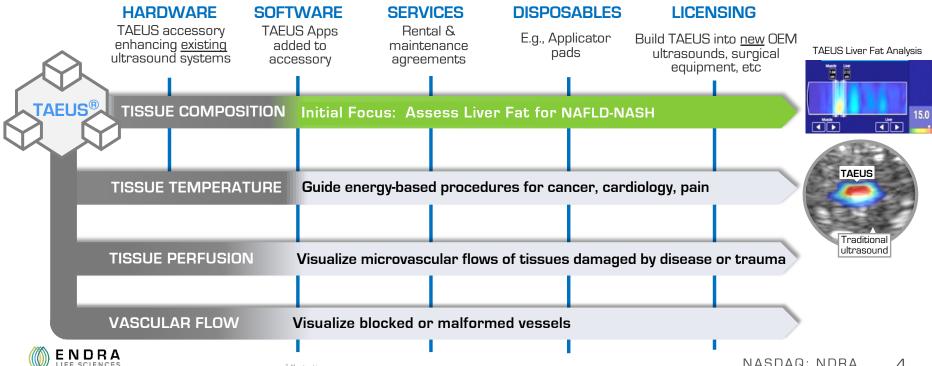
CAPITAL-EFFICIENT OPERATING MODEL

• Small ENDRA team + world-class technical, clinical and commercial partners



TAEUS[®] Platform Evolution¹ & Business Model

START WITH LIVER-FOCUSED ACCESSORY & SOFTWARE ENHANCING EXISTING ULTRASOUND SYSTEMS, THEN SCALE WITH ADDITIONAL CLINICAL APPLICATIONS & REVENUE STREAMS



ENDRA's 1st Target: Large Unmet Need in NAFLD–NASH Diagnostics

RAMPANT DISEASE, APPROACHING THERAPIES ... BUT NO PRACTICAL DIAGNOSTIC TOOLS

Liver Disease: NAFLD–NASH

Diagnostic Gap

1st Therapies Near

Accumulation of fat (>6%) in liver

1.8 billion people affected.¹ Linked to obesity, diabetes, genetics

Can progress asymptomatically to liver fibrosis, cirrhosis, cancer

Increased risks with NAFLD^{2,3}

- Cardiovascular disease: 1.6x
- Chronic kidney disease: 1.2x

Annual U.S. medical costs >\$100B⁴

Currently no practical diagnostic tools:

- MRI: \$2M-\$3M, 5 tons, not point-of-care, concentrated in urban areas
- Liver biopsy: Invasive, painful

Advent of first **targeted pharma therapies** for NAFLD-NASH increases need to identify & monitor patients

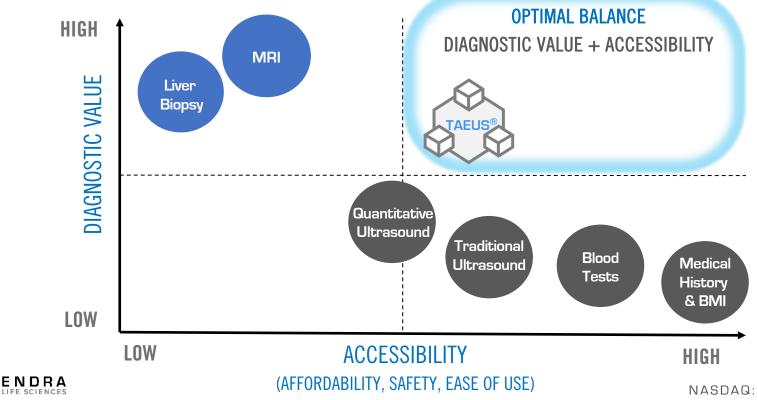
~50 drugs in development⁴ including ~30 in Phase II–III⁵

Many target fat metabolism⁵



Assessing Liver Fat of 1.8 Billion NAFLD–NASH Patients

NO CURRENT TOOL HAS BALANCED DIAGNOSTIC VALUE + ACCESSIBILITY




NASDAQ: NDRA 6

ENDRA's TAEUS®: Enhancing Traditional Ultrasound RADIO FREQUENCY PULSES CREATE SONIC WAVES THAT QUANTITATE LIVER FAT FRACTION



Illustration of TAEUS probe



Screen shot of TAEUS measurement

TAEUS is not yet approved for sale in the U.S.



- As little as 15 minutes of user training; easy-to-interpret results
- Locate liver with any traditional B-mode ultrasound
- Apply & activate TAEUS probe; each scan takes 1.5 seconds
- ENDRA completed first TAEUS human feasibility study (n=19), validated against MRI-PDFF. Sensitivity 0.88 Specificity 0.82
 AUROC 0.91 @ MRI-PDFF 6% steatosis
- CE mark received in Europe
- FDA De Novo request planned for Q3 2022



TAEUS[®] Liver Application: Targeting High-Value Segments CLINICIANS & DRUG DEVELOPERS BOTH STRUGGLE WITH MRI & BIOPSY LIMITATIONS

CLINICIANS

PHARMACEUTICAL COMPANIES & CRO's

IMAGING, LIVER, METABOLISM	TRIAL RECRUITMENT	TRIAL EXECUTION	COMMERCIALIZATION				
Radiology ~100,000 clinicians Gastro-Hepatology ~45,000 clinicians Endocrinology, Primary Care ~300,000 clinicians	Reduce Screening Failure Rates which routinely run at 55% in NASH studies ¹	Measure liver fat more frequently, monitor changes <u>between</u> MRI's and biopsies ²	Support front- line clinical identification & monitoring of target patients with therapy				
Identify & monitor patients with liver fat, non-invasively & cost-effectively							

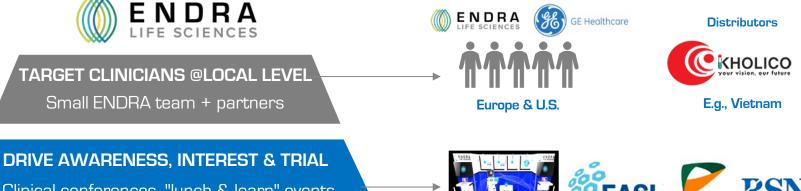


ENDRA Partners

SUPPORTING TECHNICAL, CLINICAL & COMMERCIAL DEVELOPMENT OF TAEUS

Value to ENDRA **Build Clinical** Refine Commercial **Partner's Role** Evidence Technology Support 8 TAEUS clinical evaluation sites MEDICAL COLLEGE. OF WISCONSIN ling UPMC ANGERS INSELSPITAL (4 EU, 3 U.S., 1 China) Ultrasound leader, supporting **GE Healthcare** ENDRA intros to GE customers Pharma companies piloting TAEUS for drug trial screening Western 🕁 Academic lab developing TAEUS artificial intelligence capabilities Ladak Laboratory ENDRA

Commercializing TAEUS Liver: 3 Core Elements



Clinical conferences, "lunch & learn" events Online education & marketing \rightarrow 4000+ CRM names



BUILD CLINICAL EVIDENCE IN TARGET MARKETS

Leverage as reference sites supporting commercialization





WWW.ENDRAINC.COM

Anticipated Milestones: ENDRA Liver Application

2022

- Sign high-value China partnership with Shanghai General Hospital
- Achieve clarity on U.S regulatory strategy
 Submit De Novo request in Q3 2022
- ✓ Strengthen intellectual property portfolio
- Collect TAEUS clinical evidence from global research partners
- Ramp commercialization efforts & drive sales in Europe
- Forge new alliances with drug developers and med-tech OEMs



ENDRA Financial Information: March 31, 2022

Cash • Q2 ATM ¹ gross proceeds	\$7.1M \$7.8M
Common Shares Outstanding	44.6M ¹
Fully Diluted Shares Outstanding	55.1M
Management / Director Ownership ²	16.0%

¹ ATM: At-The-Market facility. ATM sales (April 1-May 12, 2022): 18.6M shares and \$7.8M gross proceeds

² Based on fully diluted shares, assumes full vesting and exercise of all options.

Refer to ENDRA's SEC filings for audited financial details



Leadership & Advisors

MANAGEMENT





Francois Michelon Chairman & CEO 20⁺ years in med-tech GE Healthcare, Smith &

Nephew, Biomet

Michael Thornton CTO 15+ years med-tech

Founder, Enhanced Vision Systems (sold to GE)



Renaud Maloberti CCO

20⁺ years in med-tech. 12 years in ultrasound FujiFilm, BK Medical, GE Healthcare



Amy Sitzler VP Engineering

20 years in engineering & quality at GE Healthcare



Irina Pestrikova Senior Director, Finance

10 years financial reporting, modeling and analysis ENDRA, Wells Compliance

INDEPENDENT DIRECTORS

Sam Gambhir, MD, PhD In Memoriam: 1962-2020 Chair of Radiology, Stanford University Michael Harsh Chief Technology Officer (Ret.), GE Healthcare

Anthony DiGiandomenico Co-founder, MDB Capital **Alex Tokman** President, iUNU, Inc. GE Healthcare Allen Institute for Al Lou Basenese Equity research & advisory

SCIENTIFIC ADVISORS



Jing Gao, MD Weill Cornell Medicine Rocky Vista University Jon Rubin MD, PhD Univ. of Michigan (Ret)

WWW.ENDRAINC.COM

Raza Malik MD, PhD Tufts Medical Center

CONTACT US

Yvonne Briggs LHA Investor Relations (310) 691-7100 YBriggs@lhai.com www.endrainc.com

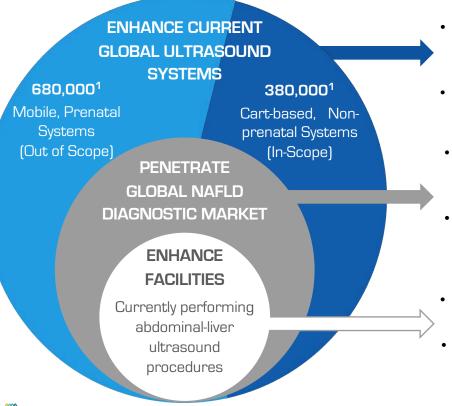
APPENDIX







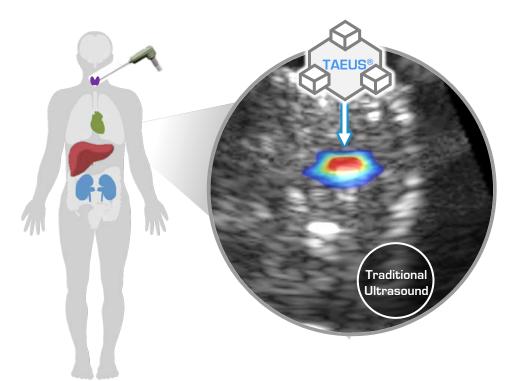
Addressable Markets for TAEUS Technology: 3 Approaches



- \$19 billion market² = Enhance installed base of 380,000 cartbased ultrasound systems (best target for TAEUS accessory) x \$50K TAEUS accessory (liver & future applications)
- Upside: + ENDRA services + disposables + licensing
- **\$12.5 billion market** (2020) calculated from trends in liver disease, evolution of diagnostic technologies (laboratory, imaging, invasive), supplier pricing & sales, provider & procedure trends.
- Source: Grandview Research, 2020: <u>Liver Disease Diagnostics,</u> <u>Market Estimates & Trend Analysis 2020 -2027</u>, page 34
- **\$1 billion market =** ~20,000³ global facilities (i.e., hospitals, specialty centers, private practices) x 1 unit TAEUS liver @\$50K
- Upside: + Facilities buying more than 1 TAEUS unit
 - + New ultrasound adopters: E.g., Endocrinology
 - + ENDRA services, disposables, licensing



Future TAEUS Application: Guidance of Energy-Based Therapies Show heat or cold signature of thermo-ablative procedures for cancer, cardiology, pain



THERMO-ABLATIVE PROCEDURES

- 5⁺ million procedures annually¹ growing at 15%¹ CAGR, driven by aging-related diseases: cancer, pain, cardiology
- Current surgical guidance tools are inaccurate or impractical: Printed guidelines or expensive MRI

"Doctors aren't always sure where the [thermoablative] energy is going. They could hit a vessel or another heat-sink in the body and the academic models fall apart and treatment is ineffective."

Jonathan Rubin, MD PhD Head for Ultrasound & Abdominal Interventional Radiology (Retired), The University of Michigan



WWW.ENDRAINC.COM

TAEUS Liver: Expected Clinical & Economic Value to Stakeholders

BUILD TAEUS ON TOP OF EXISTING LIVER ULTRASOUND PROCEDURES; POTENTIAL 9 MONTH TAEUS PAYBACK

HEALTHCARE PROVIDERS

PATIENTS

Patient presents with one or more of the following:

- Abnormal liver function (blood tests): ALT, AST
- Abdominal symptoms: Pain, nausea, vomiting, trauma, appetite loss, weight loss
- Risk factors for liver disease:
 Obesity, alcohol use, diabetes, hepatitis B/C, jaundice, highcholesterol, autoimmune disorders, polycystic ovary syndrome
- Incidental findings from other exams (e.g., renal calculi)

Medical necessity established for ultrasound examination

Existing Ultrasound Procedures

Clinician assesses liver with in-office traditional ultrasound:

- Liver attenuation, echogenicity, volume
- Abnormal hepatic blood vessels (e.g., portal vein), varices
- Abnormal masses (cysts, tumors), fluid collection, gallbladder pathology, biliary dilatation
- Procedure coded as CPT 76705 *Ultrasound abdominal, single organ, limited.* Hospital Outpatient & Physician Payment Estimate:¹ \$137 - \$338

TAEUS Procedure

Clinician offers optional (patient selfpay) TAEUS liver scan² for ~\$35³

Patient Value

- Stays on exam table ~5 mins longer
- Receives additional NAFLD information w/o invasive biopsy or expensive & time-consuming MRI
- Submits TAEUS receipt to Medical Savings Account as permitted
- Clinician Payback (illustration)
- \$50,000 TAEUS purchase
- @ 35 patients per week
- w/\$35 patient self-pay
- = TAEUS breakeven ~ 40 weeks

TAEUS procedure expected to be coded as CPT 76999: *Unlisted ultrasound procedure.* Hospital Outpatient & Physician Est. Payments: \$0 - \$210⁴

PAYERS

Education & Reimbursement

- Clinician submissions of TAEUS 76999 claims with procedure details (time, equipment used, clinical value) helps to educate payers on new TAEUS test
- Growth of (separate) published clinical evidence further supports TAEUS clinical & economic value and encourages medical societies (e.g., AASLD) to adopt TAEUS as standard of care for NAFLD-NASH assessment
- 3. Over time, items 1 & 2 influence payers to cover TAEUS as a separate reimbursed procedure



Liver Fat Measurement Tools: Relative Performance & Accessibility

Liver Fat (Steatosis) Test	AUROC ¹	Sensitivity ²	Specificity ³	Diagnostic Value (liver fat)	Accessibility (Affordability, Safety, Ease-of-Use)	Other Considerations
Liver Biopsy	Historical G	Historical Gold Standard for NASH Diagnosis		++		Measurement variability due to pathology interpretationInvasive. Requires surgical training.
Blood Tests (E.g., ALT) Lemoine, 2019 (J Acquir Immune Defic Syndr; 80(4)	0.88	0.91	0.77	+	+	Low relative AUROC & specificity vs. other testsSusceptible to non-NASH related diseases
Magnetic Resonance Imaging (MRI) Imajo, 2016 (Gastroenterology.150(3)	0.98	0.90	0.93	+++		 Becoming Gold Standard for research studies Not practical for daily clinical practice. Costs \$2M-\$3M. Slow & Complex, not point-of-care. Limited access. Patient restrictions; hip replacements, obesity, tattoos
Thermo Acoustic Enhanced Ultrasound (TAEUS®) ENDRA, 2019 (Robarts Feasibility Study; endrainc.com)	0.91	0.88	0.82	++	+++	 Ease of use: ~15 mins training. 1.5 secs/scan. Point-of-care. Works with any B-mode ultrasound. Low cost: ~\$50K Strict quantitative measurement. Accurate, repeatable
Qualitative Ultrasound: B-Mode Paige, 2017(AJR; 208)	0.81	0.61 - 0.89	0.70	-	+++	 Broadly available, easy to use, point-of-care and safe. Not recommended for low to medium fat level (<25%) High level of training. Variable results, operator dependent
Quantitative Ultrasound: Backscatter, Attenuation, Elastography Lin, 2015 (Clinical Gastroenterology & Hepatology;13) Paige, 2017(AJR, 208) Causey 2018 (Hepatology; 67(4) Eddowes, Deeks, Newsome 2019 (Gastroenterology)	0.70 - 0.95	0.75 - 0.87	0.70 - 0.91	+	+	 Varied AUROC, sensitivity & specificity Cumbersome techniques, some require use of phantom Expensive, high level of training Variable results, Operator dependent

1 AUROC (Area Under Receiver Operator Curve): Measures the relationship between sensitivity and specificity as the Reference threshold changes (E.g., MR liver fat threshold of 6%, 10%, 15%, Etc).

² Sensitivity: The percentage of people correctly identified as having liver fat above the reference threshold (E.g., 6%).

³ Specificity: The percentage of people correctly identified as NOT having liver fat above the reference threshold [E.g., 6%].

Sources & Assumptions

PAGE 3

- 1 \$50K ENDRA device estimated price compared to \$2.5M MRI price
- 2 Journal of Hepatology, 2019 Vol. 70. <u>Non-alcoholic fatty liver disease A global public health perspective</u> Zobair M. Younossi. Page 533 "global prevalence of NAFLD in the general population has been estimated to be 25%" [x 7.3 billion population in 2015] = 1.8 billion people with NAFLD
- 3 Grandview Research, 2020: Liver Disease Diagnostics, Market Estimates & Trend Analysis 2020 2027
- 4 IP Asset: filed patents, issued patents and pending patent applications

PAGE 5

- Journal of Hepatology, 2019 Vol. 70. <u>Non-alcoholic fatty liver disease A global public health perspective</u> Zobair M. Younossi. Page 533 "global prevalence of NAFLD in the general population has been estimated to be 25%" (x 7.3 billion population in 2015) = 1.8 billion people with NAFLD
- 2 NAFLD risk profiles from 2021 Korean Association for the Study of the Liver (KASL) treatment guidelines. Dr. Cho Yong-kyun, head of KASL NAFLD treatment guidelines revision committee, and professor at the Kangbuk Samsung Hospital's Internal Medicine Department
- 3 <u>Cardiovascular Risk in Non-Alcoholic Fatty Liver Disease: Mechanisms and Therapeutic Implications</u> Claudio Tana. Int'l Journal of Environmental Research & Public Health, Aug 2019
- 4 Hepatology, The economic and clinical burden of nonalcoholic fatty liver disease in the United States and Europe. Younossi, Blissett, Henry, Stepanova, Racila, Hunt, Beckerman, 2016
- 5 ENDRA estimate based on information from clinicaltrials.gov

PAGE 8

- 1 <u>Unique Insights Gained From Multiple NASH Studies, Overcoming Key Challenges to Design and Execute</u> More Efficient Clinical Trials, COVANCE-LABCORP CSCVMER002-0919, 2019
- 2 ENDRA is proposing TAEUS technology as an add-on tool to drive clinical trial efficiencies, not (yet) as a replacement of MRI or biopsy for endpoint measurement

PAGE 15

- 1 ENDRA estimate of 2020 worldwide ultrasound units in use, based on GlobalData MediPoint, 2014 report indicating 800,000 units growing at 4%-5% CAGR.
- 2 Addressable market includes TAEUS accessory & software, for liver and other TAEUS clinical applications. Addressable market estimate does not include TAEUS licensing, disposables or service.
- 3 Global estimate of 20,000 healthcare facilities performing abdominal-liver ultrasound scans including:
 - 9,000 U.S facilities: Based on 2017 U.S Medicare Provider Utilization and Payment Data: Physician and Other Supplier public use files from CMS (sites performing CPT 76705 procedures). 2017 facilities grossed up 3% CAGR to estimate 2019 facilities.
 - 11,000 European & Asian facilities: Based on ENDRA internal estimate of non-US facilities, derived from US facilities and installed base of ultrasound systems in global use.

PAGE 16

1 ENDRA estimate derived from Grand View Research, <u>Global Radiofrequency Ablation Devices Market</u> <u>Segment Forecast to 2020</u>, Oct. 2014. Note: Procedure volumes are for RF ablation procedures only. Procedure volumes are larger when including other energy-based ablation technologies such as microwave, cryotherapy and HIFU.

PAGE 17

- 1 Estimated payment range for CPT76705 includes Medicare vs. Private Insurance, and hospital and physician fees. Source: Medicare Fee Schedules (HOPD and Physician) and Kaiser Family Foundation (www,kff.org)
- 2 Once TAEUS receives FDA clearance
- 3 Suggested patient self-pay of \$25 to \$50. Pricing determined by healthcare provider
- 4 Estimated payment range for assorted applicable procedures coded under CPT 76999, including Medicare and Private insurance payments, including hospital and physician fees. ENDRA's TAEUS is not expected to immediately secure reimbursement. Source Medicare Fee Schedules (HOPD and Physician) and Kaiser Family Foundation (https://www.kff.org)

